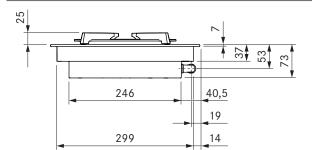
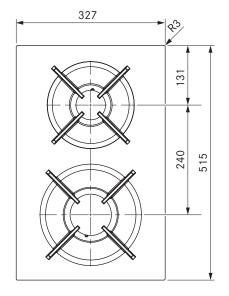
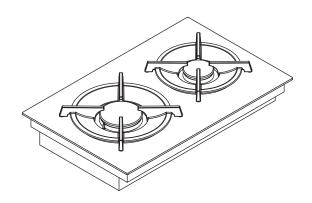
CKG

Classic gas cooktop





\square 143 485 15 487 14



Technical data

Supply voltage	220 - 240 V
Frequency	50/60 Hz
Maximum power consumption	5.0 kW
Maximum power rating	20 W
Minimum fuse protection	1 x 0.5 A
Power supply cable length	1,5 m
Dimensions (width x depth x height)	327 x 515 x 73 mm
Weight (incl. accessories/packaging)	10.8 kg
Surface material	SCHOTT CERAN®
Cooktop power levels	1 – 9, P
Size of front cooking zone	Ø 240 mm
Size of rear cooking zone	Ø 200 mm
Front cooking zone output (power burner)	800-3000 W
Rear cooking zone output (normal burner)	550-2000 W
Size of front pan support	270 x 270 x 25/50 mm
Size of rear pan support	235 x 235 x 25/50 mm
Thread diameter for gas connection hose	1/2" cylindrical

Product description

- Compact size
- Minimalistic design
- Modular system
- Sunken gas burners
- Variable heat retention function
- Automatic reignition
- · Dishwasher-safe pan supports
- automatic heat up function
- · low pan support height
- Demo mode

Scope of delivery

- Gas cooktop CKG
- 2 x cast iron pan supports
- Nozzle set G20/20mbar natural gas

- mounting straps
- · height adjustment plate set
- power supply cable (1,5m)

Accessories

- BORA gas nozzle set natural gas G20/10 mbar PKGDS2010
 BORA gas nozzle set natural gas G20/13 mbar PKGDS2013
- * BORA gas nozzle set natural gas G20/20 mbar PKGDS2020
- * BORA gas nozzle set natural gas G25/20 mbar PKGDS2520
- * BORA gas nozzle set natural gas G20/25 mbar PKGDS2025
- BORA gas nozzle set natural gas G25/25 mbar PKGDS2525
- * BORA gas nozzle set liquid gas G30/G31 28-30/37 mbar PKGDS3028
- * BORA gas nozzle set liquid gas G30/G31 50 mbar PKGDS3050
- BORA burner set PKGBS
- BORA pan support small PKGTK
- BORA pan support large PKGTG

Product- and planning instructions

- The gas connection tube must be provided at the installation site (thread diameter 1/2" cylindrical)
- * Ensure sufficient air supply below the gas cooktop. Either over the front of the body (opening cross-section > 50 cm^2) or over the plinth area (opening cross-section > 150 cm²)
- * Provide a return flow aperture (opening cross-section > 1000 cm² per air cleaning unit) for recirculation in the plinth area
- Please note the local regulations and connection requirements applicable to gas cooktops
- Please take into account the special guidelines regarding the assembly and use of gas cooktop CKG (see operating and installation instructions)
- * When operating a gas cooktop with a cooktop extractor, the gas flame can be affected (depending on the height of the power level on the cooktop
- extractor) * The performance characteristics of the gas cooktop (e.g. heating times,
- efficiency, etc.) are affected by the cooktop extractor. The cooktop extractor also affects the heat input and distribution
- * If the gas cooktop is used in a model with two cooktop extractors, it is to be installed at the side
- Minimum requirement for operating gas cooktop CKG: System software 03.00 (or higher)
- * If a gas cooktop is installed to the right of the cooktop extractor, please plan a 900 mm wide body